


DESIGN WIND SPEED: 145 MPH


(E) ROOF DECK: TPO OVER METAL DECK

CHALLENGE:


- 1. STRENGTHENING THE CMU WALL
- 2. STRENGTHENING THE TOP ROOF DIAPHRAGM



DETAIL 1: TOP ROOF TO CMU WALL ATTACHMENT



DETAIL 2: MEZZANINE



DETAIL 3: CMU WALL REINFORCEMENT



DETAIL 4: OUTSIDE VIEW OF (E) BUILDING